
# LORA / LORAWAN TUTORIAL 36

# Delocity Factor



### INTRO

- In this tutorial I will explain what the velocity factor is.
- This will be a very short video.
- It is important that you know what the velocity factor is because it will be used in other tutorials.

- · An antenna is made of a conductive material, such as copper or aluminium.
- Electric current can easily flow through copper which allows the RF signal to propagate through the antenna.
- · Some conductive materials slows down the signal in the antenna compared to others.
- The Velocity Factor (VF) is calculated as follows:


# VF = Speed of a signal through a medium Speed of a light in vacuum

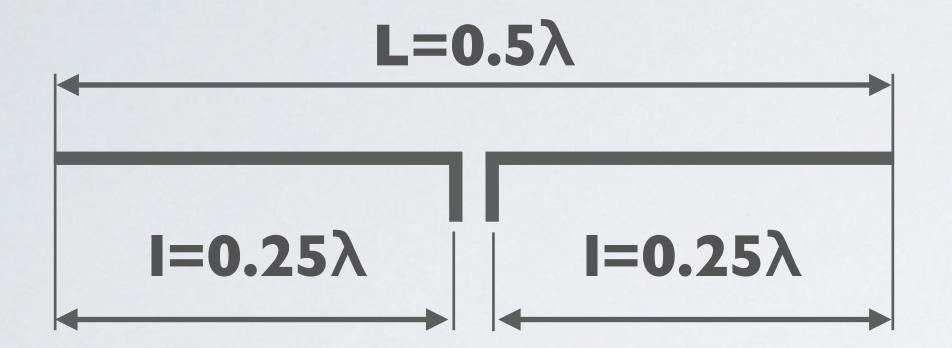
• The Velocity Factor will vary from material to material.

· Velocity factor of various materials, these are rough estimates:

Material	VF
Aluminium	0.94
Brass	0.95
Copper	0.95
Insulating materials (PVC, Polyethylene, Teflon)	0.95-0.98
Iron	0.9
Steel	0.9

- For example copper has a VF=0.95, it means copper slows down the propagation of RF signals to 95% of the speed of light.
- If the antenna is covered by an insulating material this also impacts the RF signal when propagating out the antenna.





- If f = 868 MHz and  $\lambda = 345.38$  mm,  $I = 0.25 \times 345.38 = 86.345$  mm
- If the antenna is made of bare copper:  $I = 86.345 \times 0.95 = 82.028$  mm
- If the antenna is made of insulated copper:  $I = 86.345 \times 0.95$  (VF of copper)  $\times 0.98$  (VF of insulated material) = 80.387 mm